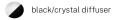
Emma

220-240V AC

M09152.000.0200





Data sheet

CODE	M09152.000.0200
SYSTEM POWER CONSUMPTION	max 57W
LIGHT SOURCE	LED retrofit / halogen
LIGHT SOURCE KIT	* included
COMPATIBLE SOURCES	LED retrofit bulb 8W E27 2700K Ra80 1050lm (no dimming) * / max 57W E27
COLOUR TEMPERATURE	2700K Ra>80
LIGHT DISTRIBUTION	diffused
POWER SUPPLY	220-240V AC
FREQUENCY	50/60Hz
NOMINAL LUMINOUS FLUX	1050lm
WEIGHT	1,47 Kg
PROTECTION DEGREE	IP20
COLOUR TOLLERANCES	SDCM <6
PACKING DIMENSIONS	0,0 x 0,0 x 0,0 cm









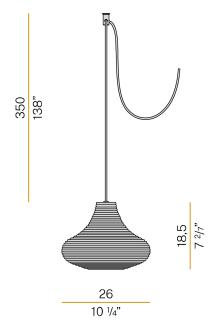


Multiple suspension lighting fixture for interiors, with direct and indirect light emission. Rough aluminium structure.

 $\hbox{Diffuser in blown glass with white, crystal, steel, amber, bronze, to bacco or green } \\$ ribbing finish.

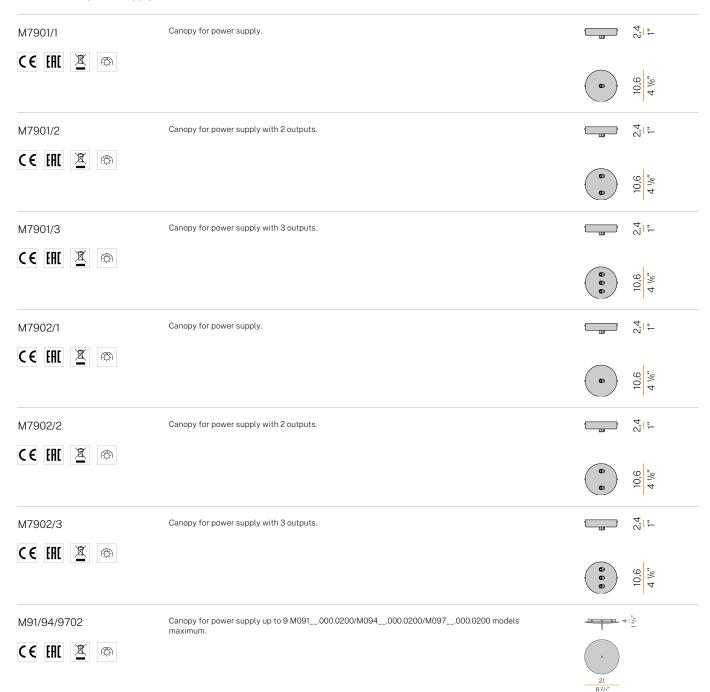
Turned pickled sheet metal closing disk in black or mat brass polyacrylic paint. $3.5 \mathrm{m}$ (137,8") long suspension and power cable in PVC with black fabric covering. $\label{provided} \mbox{Provided without power canopy, complete with polycarbonate hook.}$

Technical drawing



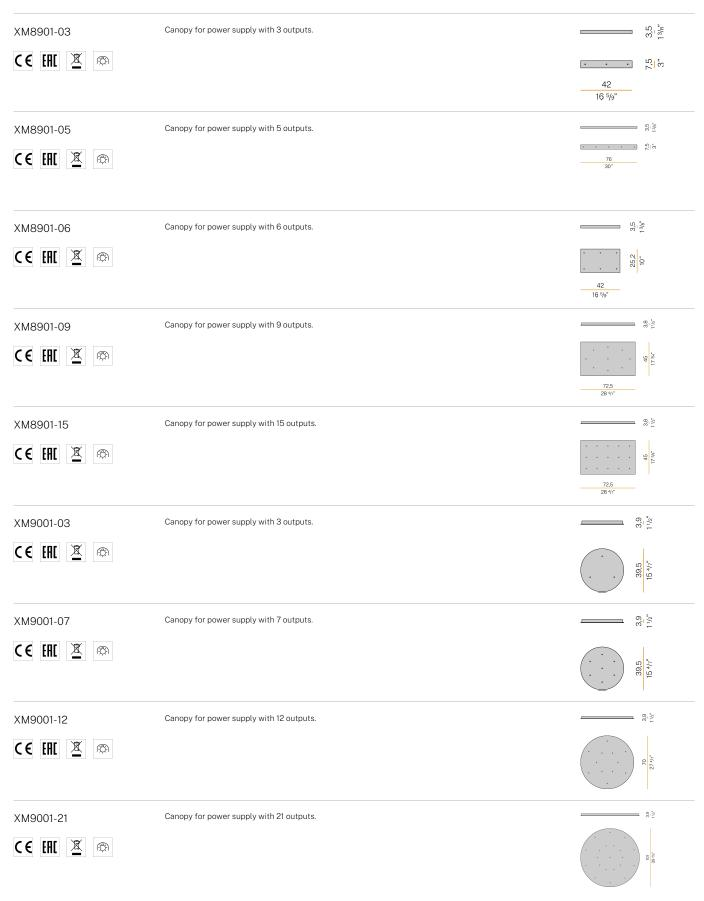
Emma

Accessories / power supply



Emma

Accessories / power supply and fixing



Emma

Accessories / power supply and fixing

XM9201-01

Recessed canopy for electric cable suspensions. Suitable for 24V fixtures: remote driver 24V needed.





Emma

Accessories / fixing

