Candle

220-240V AC

M09501.000.0000





Data sheet

CODE	M09501.000.0000
SYSTEM POWER CONSUMPTION	max 48W
LIGHT SOURCE	LED retrofit / halogen
LIGHT SOURCE KIT	not included
COMPATIBLE SOURCES	LED retrofit bulb G9 (L max 60mm - Ø max 17,5mm) / max 48W G9
LIGHT DISTRIBUTION	diffused
POWER SUPPLY	220-240V AC
FREQUENCY	50/60Hz
WEIGHT	0,37 Kg
PROTECTION DEGREE	IP20
PACKING DIMENSIONS	13,0 x 65,0 x 13,0 cm











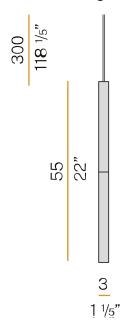
Multiple suspension lighting fixture for interiors, with direct and indirect light emission. Turned steel structure in white polyacrylic paint.

Diffuser in partially mat borosilicate glass tube.

3m (118,1") long suspension and power cable in transparent PVC.

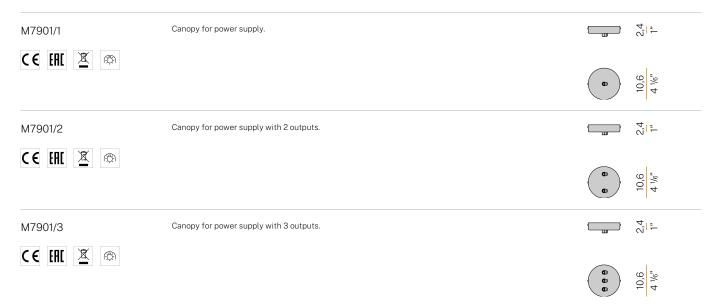
Provided without power canopy, complete with cable clamp on the cable's free extremity.

Technical drawing



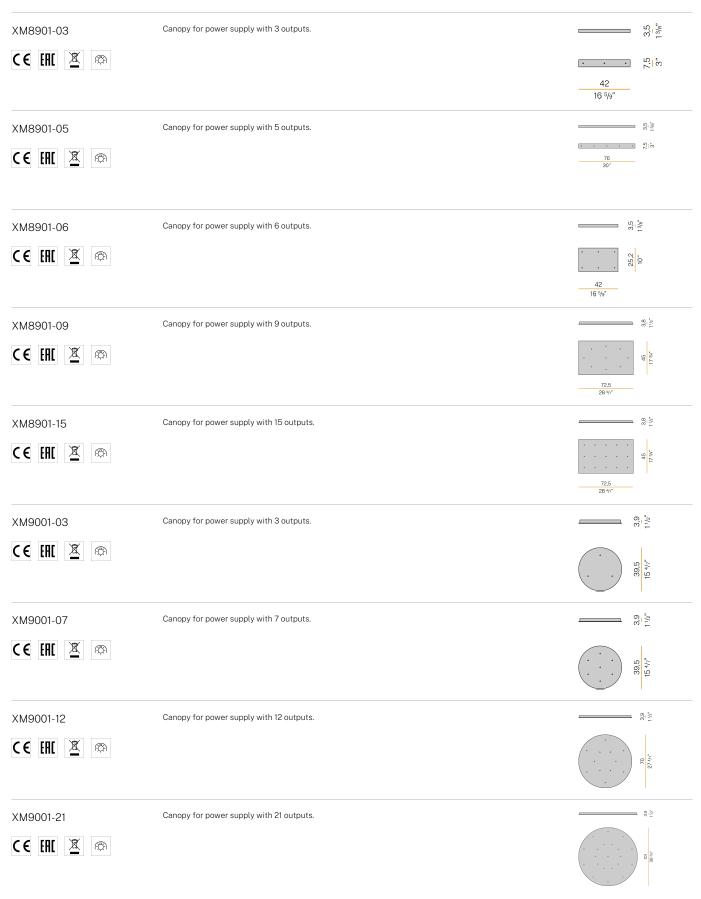
Candle

Accessories / power supply



Candle

Accessories / power supply and fixing



Candle

Accessories / power supply and fixing

XM9201-01

Recessed canopy for electric cable suspensions. Suitable for 24V fixtures: remote driver 24V needed.





Candle

Accessories / fixing

