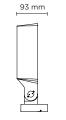
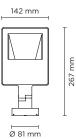


## 101506 ZEUS MEDIUM ASYMM

Floodlight for outdoor installation on a façade/wall, with 355° swivel base and allowing horizontal adjustment of +90° / -40°. Phospho-chromatised and polyester powder coated die-cast copper-free aluminium base and head, tempered safety glass, moulded silicone gaskets and o-rings, with screws in stainless steel. Symmetrical wide light distribution. Swivel joint with graduated scale and mechanical aiming lock. Built-in LED driver, with 56 x mid-power SAMSUNG 2835 LED. IP66 rating.



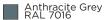


3

light source*	light beam options		lumen output (lm)	lumin. efficacy (lm/w)
3000°K warm-white				
mid-power led		110°x70°	1.560	78.00
4000°K neutral-white				
mid-power led		110°x70°	1.610	80.50

## Finish color options:

Textured Grey RAL 9006



Matt Black (on request)

## **Technical features**



## Technical data

Wattage	20 WATT	
IP Rating	IP66	
IK Rating	IK09	
Material	High corrosion resistance die-cast copper-free aluminum body	
Coating	Polyester powder coating with phosphocromating pre-finish	
Light source	56 x mid-power SAMSUNG 2835 LED	
Screws	Stainless steel	
Transformer	Electrical power supply 220/240V 50/60Hz built-in	
Gasket	Silicone rubber	
Glass	Tempered	
Cable gland	M16 rubber grommet	
Power cable	1 mt. power cable included	
Gross weight	2,20 Kg	

