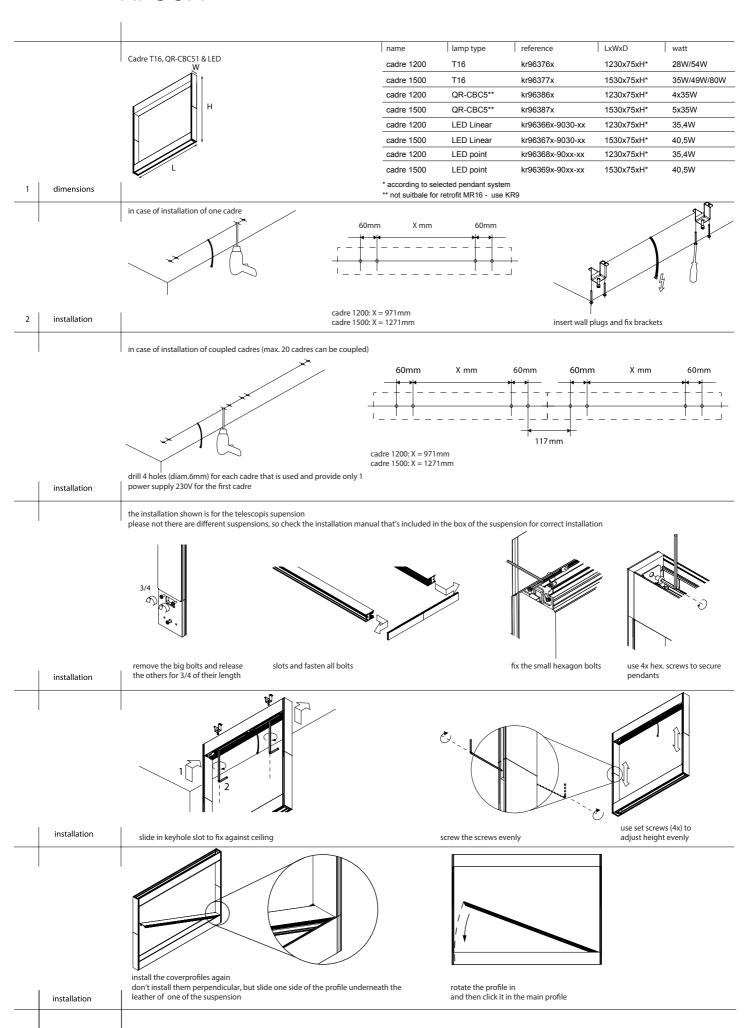
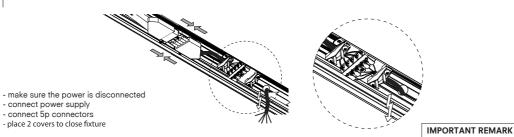
kreon







the indication regarding

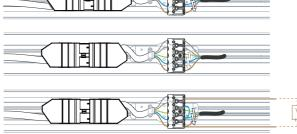
the indication regarding the positions of the wires given below is merely informative always check the actual connector in the fixture to match the wires

In case of T16

1 standard connect power supply







earthing
N Neutral
Live wire

2 dali2 1 dali 1 ⊕ earthing N neutral 3 live wire

> switched live wire with push button neutral earthing

N neutral

!!! DALI and touchdim/switchdim are dimming protocols which are controlled by completely different signals.
They should NEVER be mixed !!!

In case of qr-cbc51

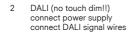
connect power supply

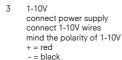


earthingNNeutralLive wire

In case of LED (linear and point)

1 standard connect power supply







earthingNNeutalLive wire

2 dali2 1 dali 1 ⊕ earthing N neutral 3 live wire

- 1-10V -+ 1-10V + ⊕ ground N neutral

live wire

3 connection





4	picture
---	---------